BULLS

BEARS

WHAT'S FALLING

Daily Derivatives & Market Report

Dec 08,2021

## MARKET COMMENTARY



Indian equity benchmarks gave an excellent performance on Wednesday's trading session. After a strong start, markets remained under a grip of bulls during trading session, as domestic sentiments remained up-beat with global rating agency S&P's statement that the impact of the new coronavirus variant on India's economic outlook would be contained. It expects India's economy to grow 9.5% in FY22 and 7.8% in FY23.

Adding optimism among traders, Minister of State for Finance Bhagwat Karad said public sector banks (PSBs) recovered over Rs 4.18 lakh crore in the last three financial years from incidents pertaining to frauds and defaults. Also, the amount related to frauds of Rs 1 lakh and above has declined over the period. He added that the government has taken comprehensive steps to tackle defaults and to effect recovery from defaulters.

Indices maintained their gaining rally in the second half of the trading session, as the Reserve Bank of India's Monetary Policy Committee held repo rate at record low of 4 per cent and maintained accommodative policy stance to support growth for as long as necessary. Traders got encouragement, after Reserve Bank Governor Das said that cut in excise duty on petrol, diesel to bring down inflation rate on durable basis.

On the global front, European markets were trading higher, as Sweden's industrial production increased in October. Industrial production grew a calendar-adjusted 3.7 percent year-on-year in October, after a 3.5 percent rise in September. Asian markets ended mostly in green following big gains on Wall Street overnight amid easing fears surrounding the Omicron coronavirus variant.

# **MARKET SELFIE**



#### **MARKET SUMMARY**

Domestic Indices	Close	Points	% Change
SENSEX	58649.68	1016.03	1.76
NIFTY	17469.75	293.05	1.71
MIDCAP	25510.86	349.24	1.39
SMLCAP	28784.77	426.75	1.50
BSEFMC	13793.13	164.96	1.21
AUTO	24922.67	544.93	2.24
POWER	3558.35	9.92	0.28
REALTY	3971.95	67.13	1.72
BSE IT	35266.99	676.71	1.96
BANKEX	42380.35	673.43	1.61
OIL GAS	18012.71	225.67	1.27
METAL	19592.68	331.51	1.72
INDIA VIX	17.26	-1.20	-6.50

## **ADVANCE - DECLINE**

Index	Advance	Decline	Unchanged
NSE	1555	537	59
BSE	2313	980	118

## MARKET TURNOVER (₹ in Crs)

Segment	Current	Previous	Net %
BSE CASH	4607	3990	15
NSE CASH	59346	54197	10
NSE F&O	7204539	6315542	14

### **KEY INDICES RATIOS**

INDEX	P/E	P/B	Dividend Yield
NIFTY	24.10	4.37	1.18
SENSEX	27.47	3.58	0.96

# KEY NUMBERS TRACKER



## FII - DII ACTIVITY IN CASH SEGMENT (₹ in Crs)

FII-DII*	Buy	Sell	Net
DII	7183	5447	1736
FII	8151	8730	(579)

Note: FPI & DII Figures are provisional

## FII ACTIVITY IN DERIVATIVES SEGMENT (₹ in Crs)

FII	Buy	Sell	Net
Index Futures	4229.37	3635.18	594
<b>Index Options</b>	452620.51	460444.78	(7824)
Stock Futures	13068.40	13002.58	66
Stock Options	11292.74	11298.95	(6)

#### **PUT-CALL RATIO**

Index	Current	Previous
NIFTY	1.26	0.97
BANK NIFTY	1.17	1.05

#### **DOLLAR INDEX**

Dollar Index	Current	Previous	% Change
DXY	96.11	96.37	-0.27

#### **10-YEARS G-SEC YIELD**

Country	Current	Previous	% Change
INDIA	6.347	6.391	-0.69
USA	1.429	1.480	-3.44

## KEY COMMODITIES TRACKER (in \$)

Commodity	Current	Change Points	% Change
Gold	1783.13	-1.72	-0.10
Silver	22.37	-0.14	-0.62
Crude-Oil	71.87	-0.18	-0.25
Brent-Crude	75.41	-0.01	-0.01

## **CURRENCY FUTURES & INDEX TRENDS TRACKER**



**CURRENCY FUTURES** 

Expiry	Close	Change Points	% Change
29 Dec -21 USD-INR	75.63	0.06	0.08
29 Dec -21 EUR-INR	85.40	0.24	0.28
29 Dec -21 GBP-INR	99.87	-0.34	-0.34
29 Dec -21 JPY- INR	66.68	0.13	0.19

#### INDICES - SUPPORT-RESISTANCE-PIVOT LEVELS

Index	Close	S2	<b>S1</b>	Pivot	R1	R2
NIFTY	17470	17245	17358	17421	17533	17597
SENSEX	58650	57911	58280	58492	58861	59072
NIFTY FUTURES	17512	17255	17383	17455	17584	17656
BANK NIFTY	37285	36712	36998	37192	37478	37671
CNX IT	35959	35334	35647	35889	36202	36444
CNX MIDCAP	30769	30368	30569	30681	30881	30993
CNX SMALLCAP	11024	10890	10957	11000	11067	11110
INDIA VIX	17.26	15.54	16.40	17.43	18.29	19.32

#### **INDEX TREND ANALYSIS**

Index	Daily	Weekly	Monthly
NIFTY	Neutral	Neutral	Buy
SENSEX	Neutral	Neutral	Buy
NIFTY FUTURES	Neutral	Neutral	Buy
BANK NIFTY	Neutral	Neutral	Neutral
CNX IT	Neutral	Buy	Buy
CNX MIDCAP	Neutral	Neutral	Buy
CNX SMALLCAP	Neutral	Neutral	Buy
INDIA VIX	Neutral	Buy	Neutral

#### **SECURITIES BAN IN F&O TRADES FOR 09-12-2021**

#### **IBULHSGFIN**



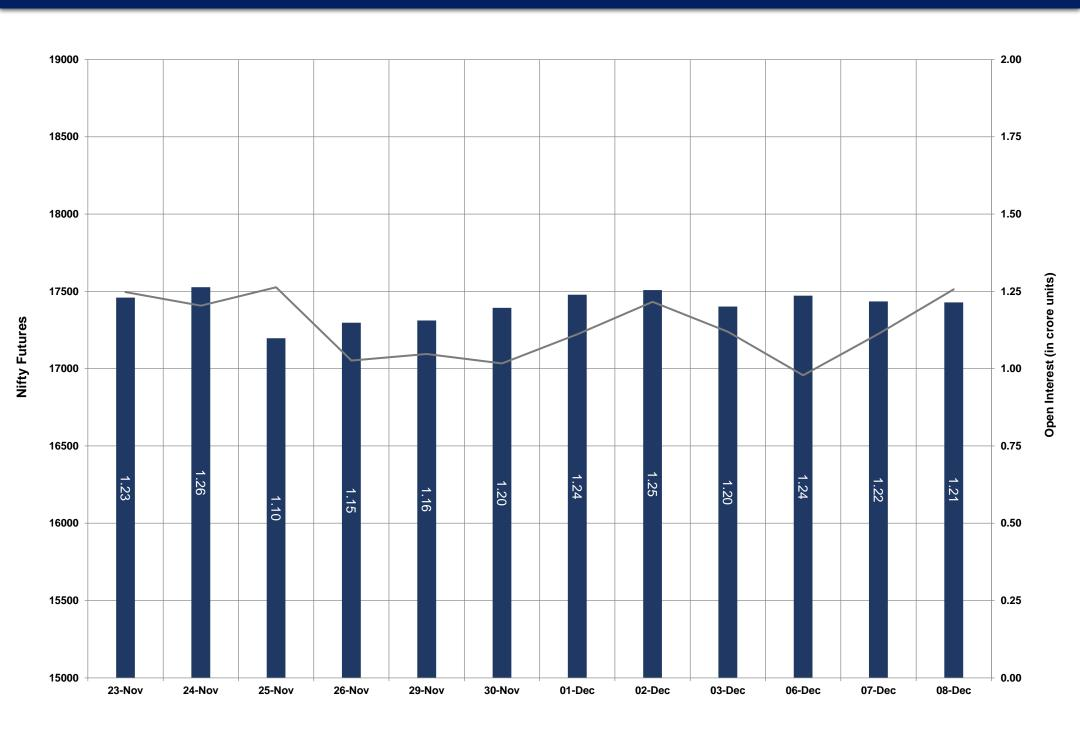
#### **NIFTY**

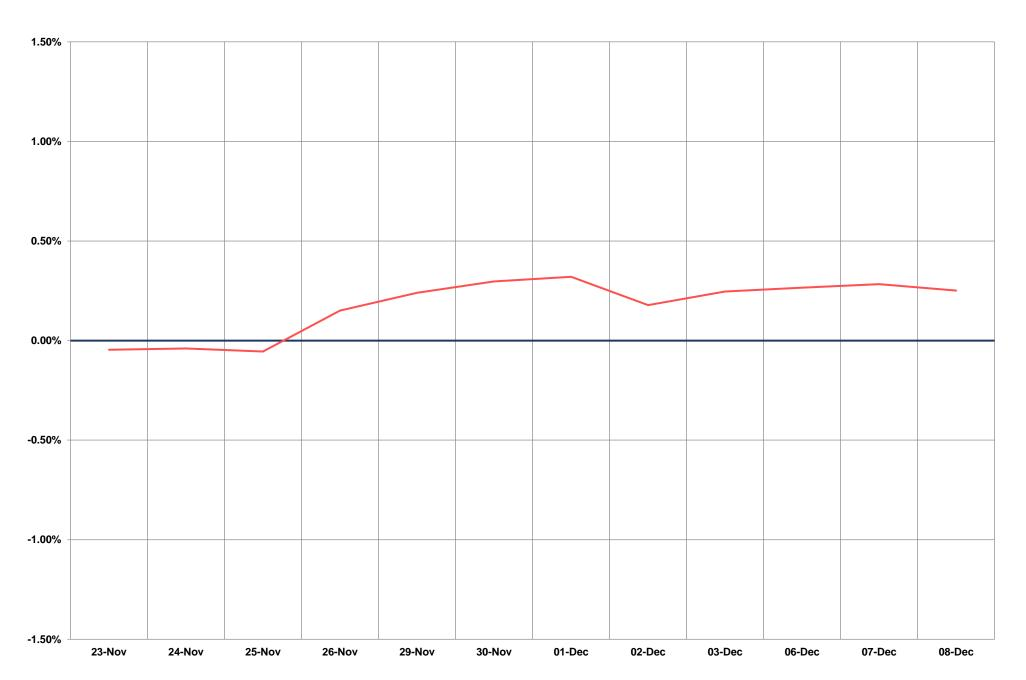


- Nifty Cash = 17,469.75 (+1.71)
- Resistance levels = 17,590 and 17,650
- Support levels = 17,390 and 17,280



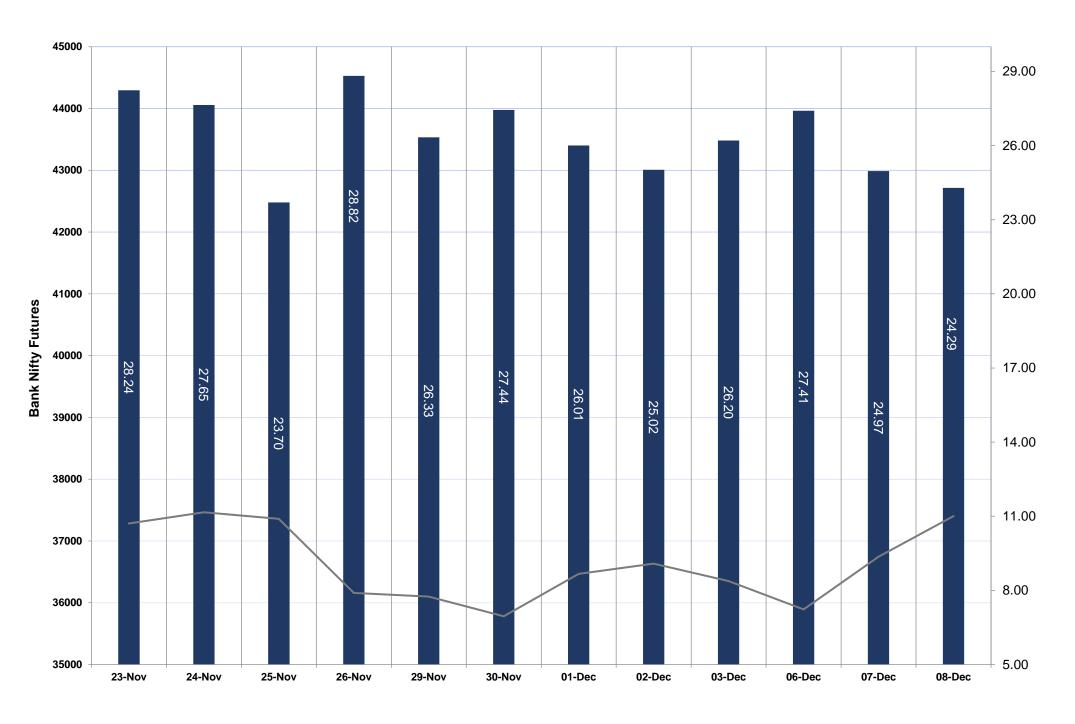
## **NIFTY FUTURES**

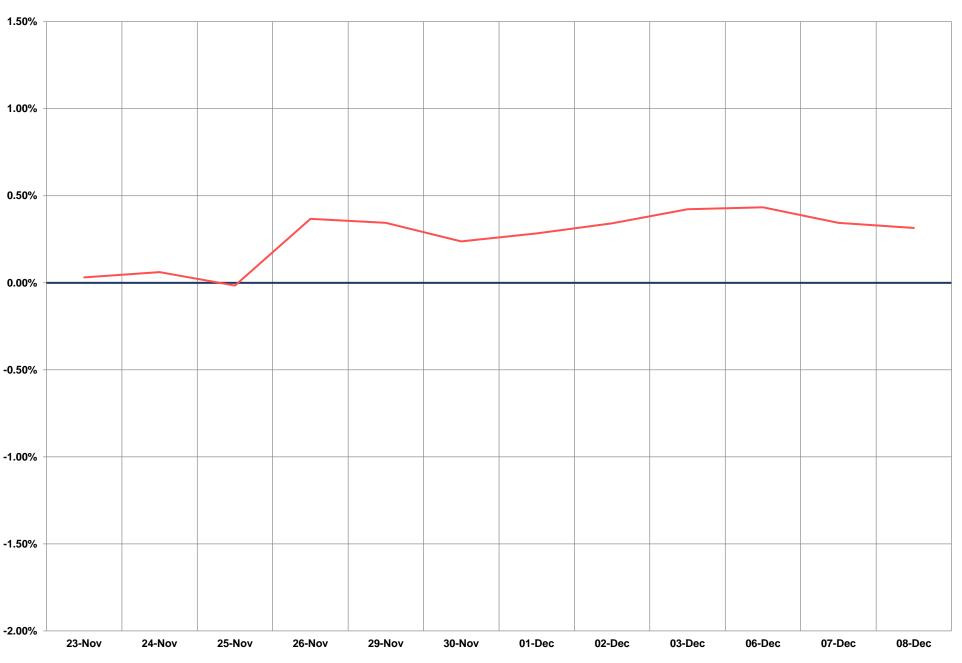






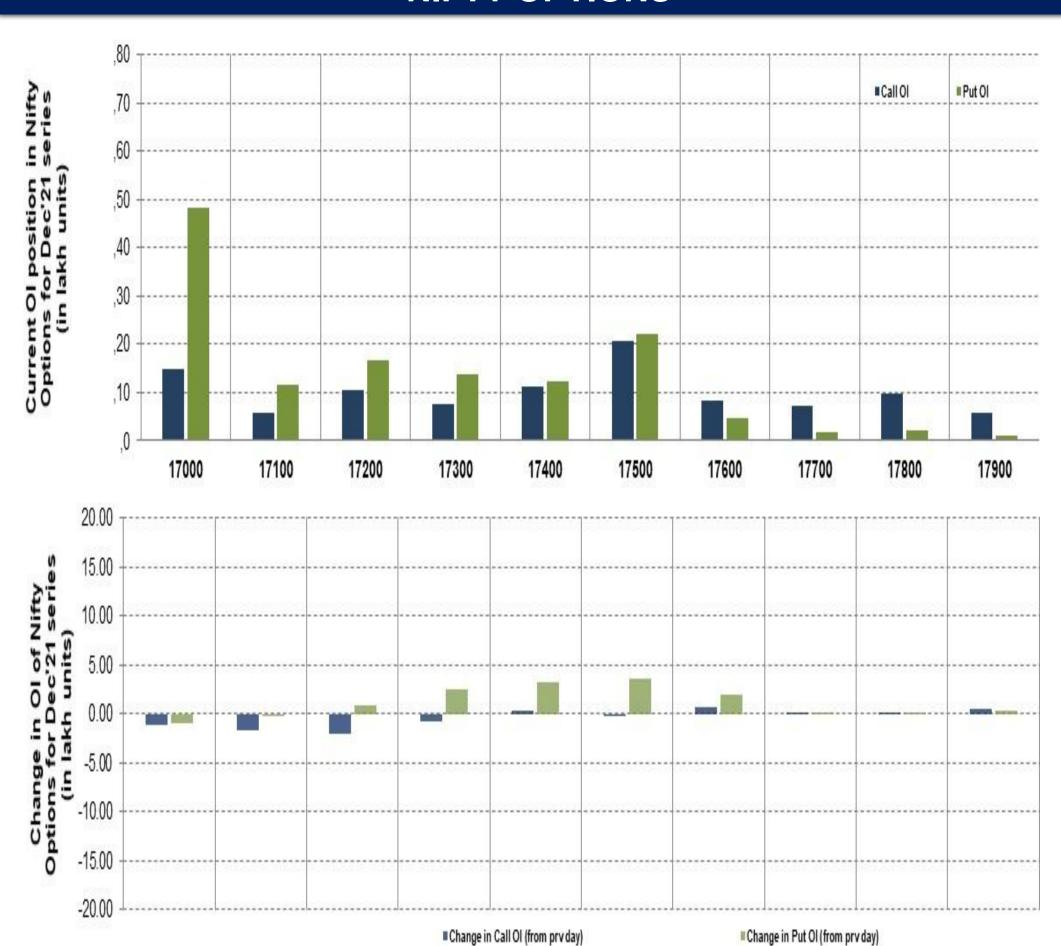
### **BANK NIFTY FUTURES**







#### **NIFTY OPTIONS**



- Most Active Nifty Call with a reduction of 0.02 million in Open nterests is Strike Price of 17,500
- Most Active Nifty Put with a reduction of 0.10 millions in Open Interests is Strike Price of 17,000
- Maximum Open Interest an outstanding was 2.07 millions for Calls at Strike Price of 17,500
- Maximum Open Interest an outstanding was 4.83 millions for Puts at Strike Price of 17,000

## **Disclaimer**



The Information provided by SMS or in newsletter or in any document has been prepared by Shah Investor's Home Ltd (SIHL). The Information provided by SMS or in newsletter does not constitute an offer or solicitation for the purchase or sale of any financial instrument or as an official confirmation of any transaction. The information contained herein is from publicly available data or other sources believed to be reliable, but we do not represent that it is accurate or complete and it should not be relied on as such. SIHL or any of its affiliates/ group companies shall not be in any way responsible for any loss or damage that may arise to any person from any error in the information contained in this report or SMS. This Information provided by SMS, reports or in newsletter is provided for assistance only and is not intended to be and must not alone be taken as the basis for an investment decision. The user assumes the entire risk of any use made of this information. Each recipient of this Information provided by SMS, report or in newsletter should make such investigation as it deems necessary to arrive at an independent evaluation of an investment in the securities of companies referred to in this information provided by SMS, report or in newsletter (including the merits and risks involved), and should consult his own advisors to determine the merits and risks of such investment. The investment discussed or views expressed may not be suitable for all investors. This information is strictly confidential and is being furnished to you solely for your information.

The information should not be reproduced or redistributed or passed on directly or indirectly in any form to any other person or published, copied, in whole or in part, for any purpose. The information provided by report or SMS is not directed or intended for distribution to, or use by, any person or entity who is a citizen or resident of or located in any locality, state, country or other jurisdiction, where such distribution, publication, availability or use would be contrary to law, regulation or which would subject SIHL and affiliates/ group companies to any registration or licensing requirements within such jurisdiction. The distribution of this Information provided by SMS or in newsletter in certain jurisdictions may be restricted by law, and persons in whose possession this Information provided by SMS or in newsletter comes, should inform themselves about and observe, any such restrictions. The information given or Information provided by SMS, report or in newsletter is as of the date of the issue date of report or the date on which SMS provided and there can be no assurance that future results or events will be consistent with this information. This information is subject to change without any prior notice. SIHL reserves the right to make modifications and alterations to this statement as may be required from time to time. However, SIHL is under no obligation to update or keep the information current.

Nevertheless, SIHL is committed to providing independent and transparent recommendation to its client and would be happy to provide any information in response to specific client queries. Neither SIHL nor any of its affiliates, group companies, directors, employees, agents or representatives shall be liable for any damages whether direct, indirect, special or consequential including lost revenue or lost profits that may arise from or in connection with the use of the information. Past performance is not necessarily a guide to future performance. The disclosures of interest statements incorporated in the Information provided by SMS, report or in newsletter are provided solely to enhance the transparency and should not be treated as endorsement of the views expressed in the report. The analyst for this report certifies that all of the views expressed in this report accurately reflect his or her personal views about the subject company or companies and its or their securities, and no part of his or her compensation was, is or will be, directly or indirectly related to specific recommendations or views expressed in this report.